

The Nocturnal Brigade Simple Halloween Face Painting Instructions!

FABLED FILMS PRESS











Materials Needed BRUSHES: Round, Wide, Small flat, Liner MAKEUP: White, Dark Pink, Grey, Black



Use round brush with white— outline eyes, making two big circles Step 1



2 Use wide brush with white— paint the bridge of nose upward onto forehead and over eyebrows creating open triangles





Step 3 Use wide brush with grey-outline top of triangles



Use small flat brush with mix of pink & white (light pink)—fill in triangles (ears) and tip of nose. Use liner brush with dark pinkoutline the white circles creating another ring of color



Step 5 Use liner brush with black-line the ears and nose to add definition







www.nocturnalsworld.com

FABLED FILMS PRESS NEW YORK CITY



Bismark the Sugar Glider Face Painting Instructions



Materials Needed BRUSHES: Round, Wide, Small flat, Liner MAKEUP: White, Dark Pink, Grey, Black



Step 1 Use round brush with whitemake two big circles around eyes



Step 2 Use wide brush with white sweep over chin, cheeks, nose and continue onto forehead making open triangles

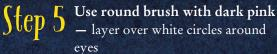


Use small flat brush with light pink (we mixed dark pink and white)— Step fill in ears and tip of nose



Step 4 Use liner brush and black – outline chin, cheeks, and ears











#nocturnalsworld www.noctu

www.nocturnalsworld.com

FABLED FILMS PRESS

X



Tobin the Pangolin Face Painting Instructions



Materials Needed BRUSHES: Wide, Small flat, Liner MAKEUP: White, Grey, Black



Step 1 Use wide brush with white paint a lines upwrad from mid-lip, over cheekbones to the side of the eyebrows

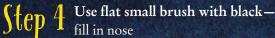


Step 2 Use wide brush with greycover the face inside the white lines in a rounded shape (Tobin's round face)



Step 3 Use flat small brush with black add small half ovals on side of face level with eyes (Tobin's ears)







Step 5 Use liner brush with blackoutline round face and add definition below nose / on lips







www.nocturnalsworld.com

FABLED FILMS PRESS







Materials Needed BRUSHES: Wide, Small Flat, Liner MAKEUP: Orange, White, Pink, Black



Step 1 Use wide brush with orange—paint bridge of nose upwards to middle of forehead, then make triangles over eyes using eyebrows as the base



Step 2 Use small flat brush with whiteadd inside edges of triangles (ears)

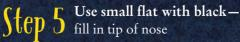


Step 3 Use small flat brush and light pink (we mixed dark pink & white)—fill in the rest of the ears



Step 4 Use liner brush with black—line top lid working from inside eye and swooping liner out and up to give a dramatic "wing-tip" effect











l www.nocturnalsworld.com

FABLED FILMS PRESS